





- Floor Graphics
- Window Decals
- Lobby Signs
- Plexiglass
- Defining Workspace
- Banner Stands
- Parking Signage
- Site Signs
- Educational Signs

Floor Graphics

Floor graphics inform customers of the distances they need to be apart from others.

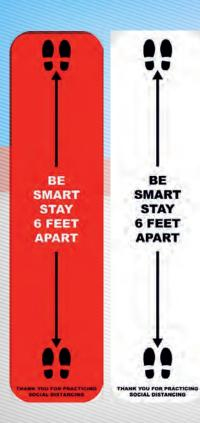
All graphics have rounded corners and are slip resistant.

Rebuilding a community takes a huge effort and does not happen overnight but by doing our part, we can help save lives.





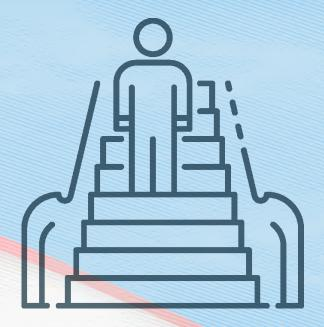








Floor Graphics







Window Decals

Setting the standard before customers even walk in the door will help the dismay they may feel when encountering this type of behavior within a building.

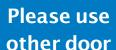


Attention Shoppers

Please help us with ensuring the 6 foot rule and limit contact with associates and fellow customers.



Entrance closed



LobbySigns

Lobby signs stand out when customers are looking for direction within a building. This can also defer people from having to verbally ask the question of where to go, keeping employees from having uneccesary conversations with others.







Plexiglass

Protective Screens & Sneeze Guards will soon be the norm in the following:

- grocery check out lanes
- customer service counters
- retail counters
- medical reception offices, etc.

Installing these self standing dividers will protect employees as well as customers from spreading germs.



Defining Workspace Areas











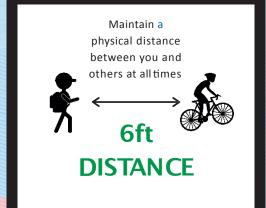




Banner Stands



STAY 6 FEET APART



Please follow social distancing rules



Parking Signage

Save people time and effort by letting them know something is closed before exiting their vehicles.



Site Signs

Catch the eye of people who are driving by.
Use site signs to let people know that you offer delivery/pickup services.



Educational Signs



PLEASE WASH HANDS FOR 20 SECONDS

PLEASE DON'T TOUCH

EYES

NOSE

FACE









By reminding others to do their small part, we can help stop the spread of the illness.